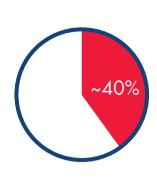






The 2018–2019 flu season was moderately severe, but the 21-week season was the longest in 10 years (2)

Flu season isn't just about the flu. Influenza only causes 35–45% of influenza like illness (ILI) cases during peak seasons (3)



## The flu season by hemisphere (4)

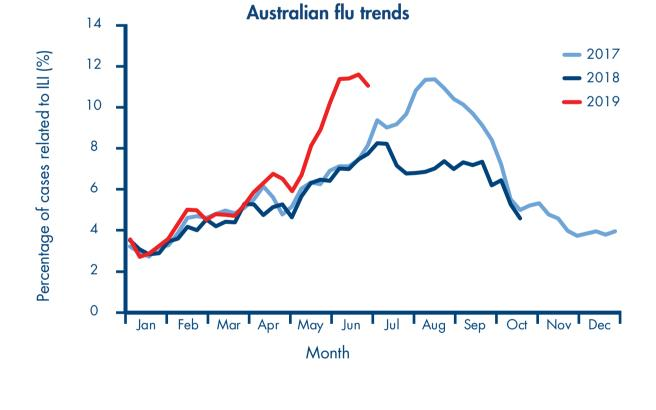


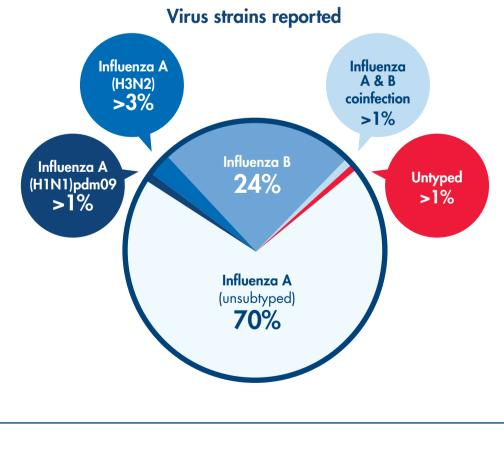
Respiratory season in the **northern hemisphere may mirror the southern**. A significant potential exists for using surveillance from the southern hemisphere to monitor the flu season in the northern hemisphere. (5)

## 2019–2020 flu season outlook

high flu activity for this time of year (6).

Australian health officials are reporting





## The flu season is on the horizon. Let us help you prepare.

References:

- World Health Organization Influenza (seasonal) https://www.who.int/en/news-room/fact-sheets/detail/influenza-(seasonal) 2. Centers for Disease Control and Prevention Update: Influenza Activity in the United States During the 2018-19 Season and Composition of the 2019–20 Influenza Vaccine. https://www.cdc.gov/mmwr/volumes/68/wr/mm6824a3.htm?s\_cid=mm6824a3\_w
- 3. Stellrecht, K.A. (2017) Molecular Testing for Respiratory Viruses. Coleman, W.B., Tsongalis G.J., eds. Diagnostic Molecular Pathology. Academic Press, p 123-37.
- Russell, C. A. et al. (2008) Influenza vaccine strain selection and recent studies on the global migration of seasonal influenza viruses. Vaccine 26, D31-D34.
- 5. Zhang, Y., Yakob, L., Bonsall, M.B., Hu, W. (2019) Predicting seasonal influenza epidemics using cross-hemisphere influenza surveillance data
- and local internet query data. Scientific Reports 9, 3262. Australian Government Department of Health. (2019) Australian Influenza Surveillance Report. Number 5, June 17–30.

PROM-15046-001 09/2019 © 2019 QIAGEN, all rights reserved. Trademarks: QIAGEN®, Sample to Insight® (QIAGEN Group).